Full Length Research Paper

Traditional knowledge for modern ailments – plants used for the treatment of diabetes and cancer in Northern Peru

Rainer W. Bussmann* and Ashley Glenn

William L. Brown Center, Missouri Botanical Garden, P. O. Box 299, St. Louis, MO 63166-0299, USA.

Accepted 11 October, 2010

Various cancers and tumorous conditions were treated by healers. A total of 47 plant species belonging to 42 genera and 30 families were documented and identified as anti-cancer and anti-diabetic herbal remedies in Northern Peru, with 31 plants used for diabetes treatment and 17 species used for conditions identified by local healers as cancer. Most species used were Asteraceae, followed by Gentianaceae. Asteraceae as the most important anti-cancer and anti-diabetic family was clearly overrepresented in comparison to the overall medicinal flora. The majority of anti-cancer and anti-diabetic herbal preparations were prepared from the leaves of the employed plants. Leaves and stems were more often used than characteristic for the overall medicinal preparations found in the region, while whole plants were employed less frequently. This indicates that the local healers count on a very well developed knowledge about the properties of different plant parts. In almost 60% of the cases fresh plant material was used to prepare remedies, which differs little from the average herbal preparation mode in Northern Peru. Over 90% of the remedies were applied orally. This is significantly different from the regional average of application. Over half of all remedies were prepared as mixtures with multiple ingredients by boiling plant material either in water or in sugarcane spirit. Little scientific evidence exists to date to prove the efficacy of the species employed as anti-cancer and anti-diabetic remedies in Northern Peru. Only 38.71% of the plants found to be used for diabetes treatments and 17.65% employed as anti-cancer remedies or related species in the same genus have been studied at all. Traditional medicines are still the main and often only choice for a large part of the global population. The information gained on frequently used traditional remedies against cancer and diabetes related illnesses might give some leads for future targets for further analysis in order to develop new drugs. However, more detailed scientific studies are desperately needed to evaluate the efficacy and safety of the remedies employed traditionally.

Key words: Medicinal plants, ethnobotany, anti-cancer, anti-diabetic, blood sugar control.

INTRODUCTION

According to World Health Organization (WHO) about 180 million people worldwide suffer from diabetes, with over 80% of them living in low and middle income countries. This number is expected to double by 2030. In Peru, an estimated 5.5% of the population is effected by this condition, and minimal Western healthcare is available for treatment. Likewise, cancer is the cause of about 13% of all deaths worldwide, with more than 70% of all cancers occurring in the developing world. Both diabetes and cancer impose a significant economic burden on individuals, families and the national economy. Traditional medicine is used globally and has rapidly growing economic importance (WHO 2009a, b; Wild et al., 2003). In developing countries, traditional medicine is often the only accessible and affordable treatment available. In Latin America, the WHO Regional Office for the Americas (AMRO/PAHO) reports that 71% of the population in Chile and 40% of the population in Colombia has used traditional medicine. In many Asian

^{*}Corresponding author. E-mail: rainer.bussmann@mobot.org. Tel: +1-314-577-9503. Fax: +1-314-577-0800

countries traditional medicine is widely used, even though Western medicine is often readily available. In Japan, 60 to 70% of allopathic doctors prescribe traditional medicines for their patients. In the US the number of visits to providers of complementary alternative medicine (CAM) now exceeds by far the number of visits to all primary care physicians (WHO, 1999a, b, 2002).

Complementary alternative medicine is also becoming more and more popular in many developed countries. Forty-two percent of the population in the US have used complementary alternative medicine at least once (WHO, 1998) and a national survey reported the use of at least one of 16 alternative therapies increased from 34% in 1990 to 42% in 1997 (UNCCD, 2000).

The expense for the use of traditional and complementary alternative medicine is exponentially growing in many parts of the world. The 1997 out-ofpocket complementary alternative medicine expenditure was estimated at US\$ 2.7 billion in the USA. The world market for herbal medicines based on traditional knowledge is now estimated at US\$ 60 billion (Breevort, 1998). Northern Peru is believed to be the center of the Central Andean Health Axis (Camino, 1992), and traditional medicinal practices in this region are still an important component of everyday life (Bussmann and Sharon, 2006; Bussmann, 2006; De Feo, 1992; Joralemon and Sharon, 1993; Polia, 1988; Sharon, 1978, 1980, 1994, 2000; Sharon and Bussmann, 2006). Traditional medicine is also gaining more and more respect by national governments and health providers. Peru's National Program in Complementary Medicine and American Health Organization recently the Pan medicine to allopathic compared complementary medicine in clinics and hospitals operating within the Peruvian Social Security System (Essalud, 2000). According to WHO (2002), the sustainable cultivation and harvesting of medicinal species is one of the most important challenges for the next few years.

MATERIALS AND METHODS

Plant collections

Plants in Peru were collected from field, markets and at the homes of traditional healers (curanderos) visited in August to September 2001, July to August 2002, July to August 2003, June to August 2004, July to August 2005, July to August 2006, June to August 2007, June to August 2008, March to April 2009 and June to August 2009 (Figure 1). The specimens were registered under the collection series "RBU/PL," "ISA," "GER," "JULS," "EHCHL," "VFCHL," "TRUBH," and "TRUVANERICA," depending on the year of fieldwork and collection location. Surveys were conducted in Spanish by fluent speakers. Surveyors would approach healers, collectors and market vendors and explain the premise for the study, including the goal of conservation of medicinal plants in the area. All were asked to participate but due to expected resistance, information could not be collected from everyone. From those who gave their prior informed consent, information was collected regarding their knowledge and inventory of medicinal plants. Vouchers of all specimens were deposited at the Herbario Truxillensis (HUT, Universidad Nacional de Trujillo), and Herbario Antenor Orrego (HAO, Universidad Privada Antenor Orrego Trujillo). In order to recognize Peru's rights under the convention on biological diversity, most notably with regard to the conservation of genetic resources in the framework of a study treating medicinal plants, the identification of the plant material was conducted entirely in Peru. No plant material was exported in any form whatsoever.

Nomenclature

The nomenclature of plant families, genera and species follows the Catalogue of the Flowering Plants and Gymnosperms of Peru (Brako and Xarucchi, 1993) and the Catalogue of Vascular Plants of Ecuador (Jørgensen and León-Yanez, 1999). The nomenclature was compared to the Tropicos database. Species were identified using the available volumes of the Flora of Peru (McBride, 1936-1981), as well as Jørgensen and Ulloa (1994), Pestalozzi (1998) and Ulloa and Jørgensen (1993) and the available volumes of the Flora of Ecuador (Sparre and Harling, 1978-2009) and reference material in the herbaria HUT, HAO, QCA, LOJA and QCNE.

RESULTS AND DISCUSSION

Fourty-seven plant species belonging to 42 genera and 30 families were used by curanderos in Northern Peru to treat cancerous conditions and diabetes symptoms. Most species used were Asteraceae (9 species, 19.15%), followed by Gentianaceae (3 species, 6.37%), and 7 families with 2 species each (4.25%). All other families contributed only one species each to the pharmacopoeia (Table 1). A complete overview of all plants encountered, including data on use-recipes and preparation, is given in Appendix 1. Asteraceae as the most important anticancer and anti-diabetic family is clearly overrepresented in comparison to the overall medicinal flora. while most other medicinally important families are either under-represented or completely missing from the portfolio (Table 2 and Figure 2) (Bussmann and Sharon, 2006).

The majority of anti-cancer and anti-diabetic herbal preparations were prepared from the leaves of plants (30.77%), while the whole plant (20%), stems (20%) and flowers (6.15%) were used less frequently (Table 3). Leaves and stems were more often used than characteristic for the overall medicinal preparations found in the region, while whole plants were employed less frequently (Figure 3), (Bussmann and Sharon, 2006a), This indicates that the local healers count on a very well developed knowledge about the properties of different plant parts. In almost 60% of the cases fresh plant material was used to prepare remedies, which differs little from the average herbal preparation mode in Northern Peru (Table 4 and Figure 4). Over 90% of the remedies were applied orally, while the remaining ones were applied topically (Table 5). This is significantly different from the regional average of application (Figure 5). More than 50% of the remedies included multiple plants (Figure 6). Little scientific evidence exists to date to prove the efficacy of the species employed as anti-cancer and

Family	Genera	Species	%
Asteraceae	8	9	19.15
Gentianaceae	1	3	6.37
Apocynaceae	2	2	4.25
Fabaceae	2	2	4.25
Geraniaceae	2	2	4.25
Moraceae	2	2	4.25
Poaceae	2	2	4.25
Rubiaceae	2	2	4.25
Campanulaceae	1	2	4.25
Adiantaceae	1	1	2.13
Amaranthaceae	1	1	2.13
Amaryllidaceae	1	1	2.13
Annacardiaceae	1	1	2.13
Annonaceae	1	1	2.13
Apocynaceae	1	1	2.13
Aquifoliaceae	1	1	2.13
Asphodelaceae	1	1	2.13
Cactaceae	1	1	2.13
Dioscoreaceae	1	1	2.13
Dipsacaceae	1	1	2.13
Ericaceae	1	1	2.13
Juglandaceae	1	1	2.13
Menispermaceae	1	1	2.13
Musaceae	1	1	2.13
Oleaceae	1	1	2.13
Polygonaceae	1	1	2.13
Rosaceae	1	1	2.13
Smilacaceae	1	1	2.13
Solanaceae	1	1	2.13
Indet.	1	1	2.13

Table 1. Plants used to treat diabetes and cancer in Northern Peru.

Table 2. Comparison of diabetes and cancer medicines to the 10 most important plant families

 of the medicinal flora of Northern Peru (after Bussmann and Sharon 2006).

Diabetes and cancer	0/	Medicinal flora of North Peru	0/	
Family	- %	Family	- %	
Asteraceae	19.15	Asteraceae	13.64	
Fabaceae	4.25	Fabaceae	6.82	
Lamiaceae	0	Lamiaceae	4.87	
Solanaceae	2.13	Solanaceae	4.09	
Euphorbiaceae	0	Euphorbiaceae	2.33	
Poaceae	4.25	Poaceae	2.33	
Apiaceae	0	Apiaceae	2.14	
Lycopodiaceae	0	Lycopodiaceae	1.95	
Cucurbitaceae	0	Cucurbitaceae	1.75	
Rosaceae	2.13	Rosaceae	1.75	

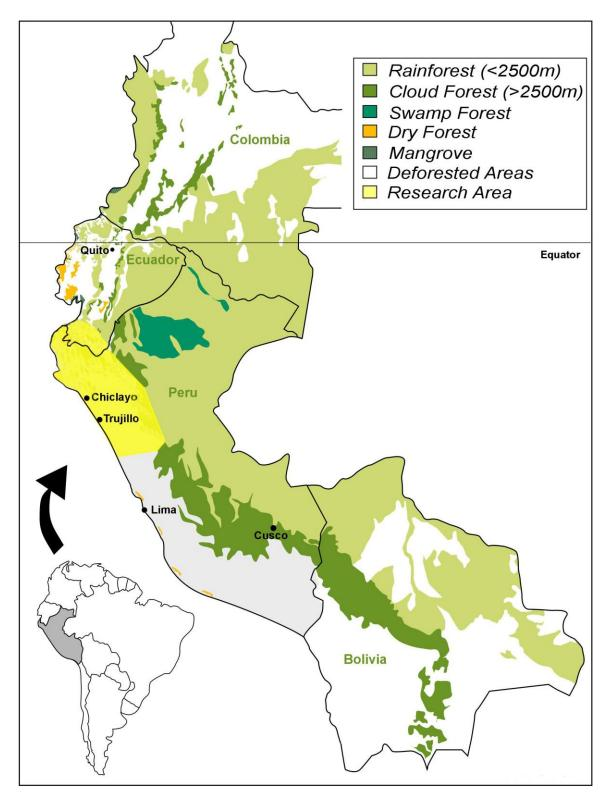


Figure 1. Research area.

anti-diabetic remedies in Northern Peru. Only 38.71% of the plants found as diabetes treatments and 17.65% employed as anti-cancer remedies or related species in the same genus have been studied at all (Figure 7). *Scinus molle* is well known for the treatment of diabetes in Bolivia (Vandebroek et al., 2008) and showed promise

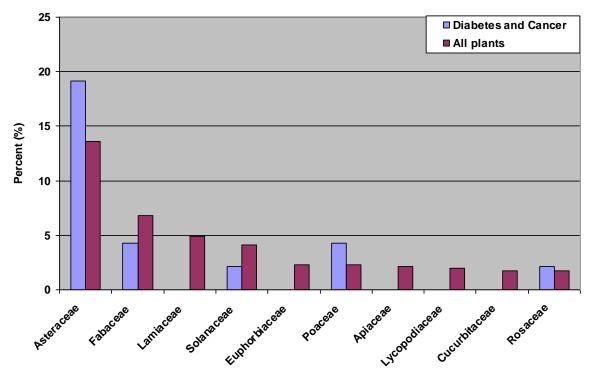


Figure 2. Most important plant families.

Plant part	%
Leaves	30.77
Whole plant	20
Stems	20
Flowers	6.15
Seeds	4.62
Fruit	3.08
Root	7.7
Bark	6.15
Latex	1.53
Wood	0
Total	100

against cancer in Brazil (Saldanha et al., 2005). *Thevetia peruviana* (PMCID, 2006) and *Arctium lappa* (Ishihara et al., 2006) both showed promise in *in-vitro* cancer studies.

A wider variety of plants is used as diabetes treatments. *Musa* sp. and *Bidens* spp. are used for this purpose in the Caribbean and Peru (Lans, 2006; Bletter, 2007) and banana is also used in the Middle East (Azazieh et al., 2006). Mulberries (*Morus* sp.) have been found as diabetes remedy both in the Mediterranean (Azazieh et al., 2006) and Trinidad (Lans, 2006). *Mimosa* sp. is a traditional diabetes remedy in India (Sajem and

Gosai, 2006) and the Caribbean (Lans, 2006) and the latter author also reported on *Annona* sp. and *Aloe barbadensis* used for this purpose. *Aloe* has indeed shown some efficacy for diabetes treatment (Wang et al., 2007; Hays et al., 2008). Johnson (2006) found that the Giksan used *Achillea* sp. against diabetes. Bletter (2007) reported Cat's Claw (*Uncaria tomentosa*) as diabetes plant for the Ashaninka in Peru. *Rubus* sp. is used as anti-diabetic in Nepal (Bhattarai et al., 2006), and *Ficus* spp., *Smilax* spp. and *Olea europaea* have long been known as diabetes remedies in the Mediterranean and

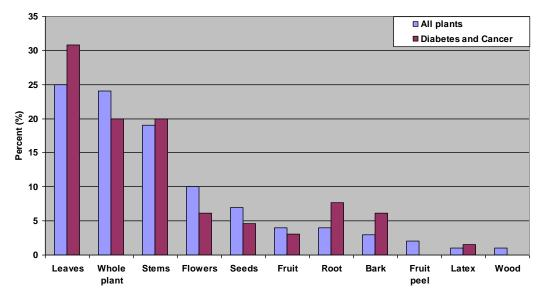


Figure 3. Plant parts used for treatment.

Table 4. Plant constitution.

Constitution	%
Fresh	59
Dry	41

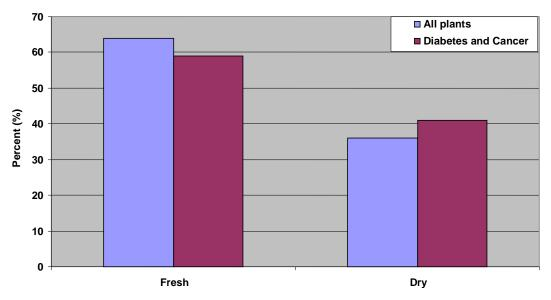


Figure 4. Plant constitution.

India (Azazieh et al., 2006; Prakash Kala et al., 2006). Olive has indeed shown to regulate glucose levels (Said et al., 2008). Other studies refer to Artichokes (*Cynara* *cardunculus*) (Linde et al., 2001), Chickpeas (*Cicer arietinum*) (Cummings, 1973), *Ocimum* sp. (Aguiyi et al., 2000; Egsie et al., 2006), *Citrus* spp. (Jaiyesimi, 2000),

Table 5. Method of application.

Application	%
Oral	92
Topical	8

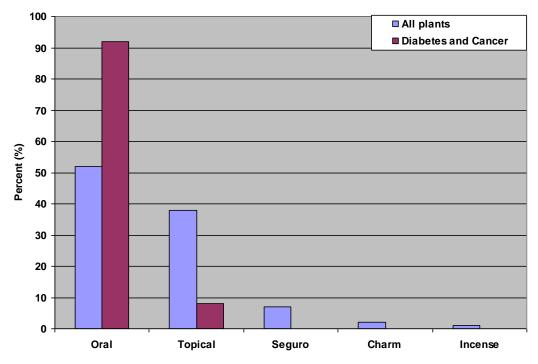


Figure 5. Mode of application.

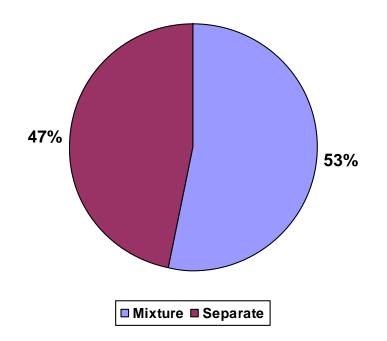


Figure 6. Mode of preparation.

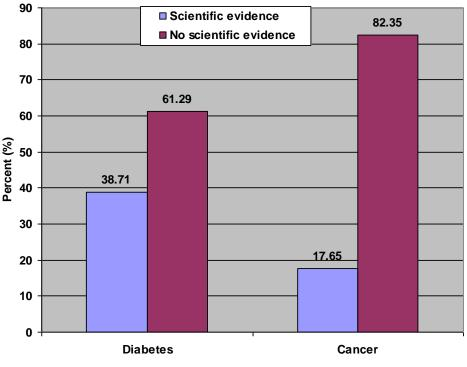


Figure 7. Evidence for efficacy.

Phyllanthus spp. (Ali et al., 2006), *Ficus* spp. (Ogunleye et al., 2003), Ginger and Banana (*Zingiber officinale* and *Musa* x *paradisiaca*,) (Ojewole, 2006; Ojewole and Adewunmi, 2003), Walnut (*Juglans regia*) (Azazieh et al., 2006; Said et al., 2008) and *Cestrum* sp. (Capen, 1980).

Conclusions

Cancer and diabetes related illnesses are amongst the fastest rising health problems on the globe. Although western medicine has made large advances in therapy, no "silver bullet" has been found to date. Traditional medicines are still the main and often only choice for a large part of the global population. The information gained on frequently used traditional remedies against cancer and diabetes related illnesses might give some leads for future targets for further analysis in order to develop new drugs.

ACKNOWLEDGEMENTS

The present study was financed through Minority Health Disparity International Research and Training (MHIRT), a grant from the National Institutes of Health (Fund: 54112B MHIRT Program, Grant: G0000613.

None of the work would have been possible without the invaluable collaboration of our colleague Douglas Sharon, and our Peruvian colleagues, *curanderas* Julia

Calderón, Isabel Chinguel, and Olinda Pintado, *curandero* Germán Santisteban, and herbalists Manuel Bejarano, Elmer Cruz, and Iván Cruz. With regard to ritual and therapeutic practices we especially want to thank the above *curanderas*, as well as *curandero* Leoncio Carrión. Thanks also go to Eric Rodriguez (Herbarium Truxillense, HUT) and Abundio Sagastegui, Segundo Leiva, and Mario Zapata (Herbario Antenor Orrego, HAO) for the use of their facilities and assistance in plant identification. Most of all, we want to express our sincere gratitude to the people of Northern Peru for sharing their ethnobotanical knowledge.

REFERENCES

- Aguiyi JC, Obi CI, Gang SS, Igweh AC (2000). Hypoglycaemic activity of *Ocimum gratissimum* in rats. Fitoterapia, 71: 444–446.
- Ali H, Houghton PJ, Soumyanath A (2006). Amylase inhibitory activity of some Malaysian plants used to treat diabetes: with particular reference to *Phyllanthus amarus*. J. Ethnopharmacol., 107: 449–455.
- Azazieh H, Saad B, Khalil K, Said O (2006). The State of the Art of Traditional Arab Herbal Medicine in the Eastern Region of the Mediterranean: A Review. Evidence Based Complement. Alternat. Med., 3(2):229–235.
- Bhattarai S, Chaudhary RP, Taylor RSL (2006). Ethnomedicinal plants used by the people of Manang district, central Nepal. J. Ethnobiol. Ethnomed., 2: 41.
- Bletter N (2007). A quantitative synthesis of the medicinal ethnobotany of the Malinké of Mali and the Asháninka of Peru, with a new theoretical framework. J. Ethnobiol. Ethnomed., 3: 36.
- Brako L, Zarucchi JL (Eds) (1993). Catalogue of the Flowering Plants and Gymnosperms of Peru. Missouri Botanical Garden, Saint Louis, MO.

- Breevort P (1998). The Booming U.S. Botanical Market: A New Overview. Herbal Gram 44: 33- 46.
- Bussmann RW, Sharon D (2006). Traditional plant use in Northern Peru, Tracking two thousand years of health culture. J. Ethnobiol. Ethnomed., 2: 47.
- Bussmann RW (2006). Keeping the balance of nature and man, Andean floristic diversity and its importance for cultural diversity examples of Northern Peru and Southern Ecuador. Arnaldoa 13(2):382-397.
- Camino L (1992). Hills, plants and lagoons powerful medicine in northern Peru. Lima, Rain Publishers.
- Capen CC (1980). Criteria for development of animal models of diseases of the endocrine system. Am. J. Pathol., 101(3 Suppl): 141-160.
- Cummings JH (1973). Dietary fibre. Gut, 14(1): 69-81.
- De Feo V (1992). Medicinal and magical plants on northern Peruvian Andes. Fitoterapia, 63: 417–440.
- Egsie UG, Adelaiye AB, Ibu JO, Egesie OJ (2006). Safety and hypoglycaemic properties of aqueous leaf extract of *Ocimum gratissimum* in streptozotocin induced diabetic rats. Nig. J. Physiol., Sci., 21: 31–35.
- EsSalud/Organización Panamericana de Salud (2000). Estudio Costo-Efectividad: Programa Nacional de Medicina Complementaria. Seguro Social de EsSalud (Study of Cost-Effectiveness: National Program in Complementary Medicine. Social Security of EsSalud).Lima, EsSalud/Organización Panamericana de Salud (Pan American Health Organization).
- Hays NP, Galassetti PR, Coker RH (2008). Prevention and Treatment of Type 2 Diabetes: Current Role of Lifestyle, Natural Product, and Pharmacological Interventions. Pharmacol. Ther. PMC.
- Ishihara K, Yamagishi N, Saito Y, Takasaki M, Konoshima T, Hatayama T (2006). Arctigenin from *Fructus Arctii* is a novel suppressor of heat shock response in mammalian cells. Cell Stress Chaperones, 11(2):154–161.
- Jaiyesimi AEA, Adeyemi AA, Oderinde O (2000). Hypoglycaemic activities of the stem bark of *Citrus sinensis* (L) Osbeck and *Citrus aurantifolia* (Christm) Swengle. Nig. Quarterly J. Hospital Med., 10 (1):69–72.
- Johnson LM (2006). Gitksan medicinal plants-cultural choice and efficacy. J. Ethnobiol. Ethnomed., 2:29.
- Joralemon D, Sharon D (1993). Sorcery and Shamanism, Curanderos and Clients in Northern Peru. University of Utah Press, Salt Lake City.
- Jørgensen PM, León-Yanez S (Eds) (1999). Catalogue of the vascular plants of Ecuador. Monographs in Systematic Botany from the Missouri Bot. Garden, p.75.
- Jørgensen PM, Ulloa Ulloa C (1994). Seed plants of the High Andes of Ecuador . A Checklist. AAU Reports, 34: 1-443.
- Lans CA (2006). Ethnomedicines used in Trinidad and Tobago for urinary problems and diabetes mellitus. J. Ethnobiol. Ethnomed., 2: 45.
- Linde K, ter Riet G, Hondras M, Vickers A, Saller R, Melchart D (2001). Systematic reviews of complementary therapies – an annotated bibliography. Part 2: Herbal medicine. BMC Complement. Alternat Med., 1:5.
- McBride JF (1936-1981). Flora of Peru. Fieldiana, Botany. Field Museum of Natural History, Chicago,
- Ogunleye DS, Adeyemi AA, Sanni AM (2003). Hypoglycaemic activities of the stem bark of *Cola acuminata* Vahl and leaf of *Ficus exasperata* (P. Beauv) Schott and Endl. Nig.Quarterly Hospital Med.,13 (1): 58–60.
- Ojewole JA (2006). Analgesic, antiinflammatory and hypoglycaemic effects of ethanol extract of *Zingiber officinale* (Roscoe) rhizomes (Zingiberaceae) in mice and rats. Phytotherapy Res., 20: 764–772.
- Ojewole JA, Adewunmi CO (2003). Hypoglycaemic effect of methanolic extract of *Musa paradisiaca* (Musaceae) green fruits in normal and
- diabetic mice. Methods Findings in Exp. Clin. Pharmacol., 25: 453–456.
- Pestalozzi HU (1998). Flora ilustrada altoandina. Herbario Nacional de Bolivia and Herbario Forestal Nacional Martín Cardenas, Cochabamba.
- Polia M (1988). Las Lagunas de los Encantos Medicina Tradicional Andina en el Peru septentrional. Lima, CePeSer.

- Prakash Kala C, Prasad Dhyani P, Singh Sajwan B (2006). Developing the medicinal plants sector in northern India: challenges and opportunities. J. Ethnobiol. Ethnomed., 2: 32.
- Proceedings of the Australasian Association of Clinical Biochemists' 44th Annual Scientific Conference (2006). Clin. Biochem. Rev., 27(4):11–45.
- Said O, Fulder S, Khaled K, Azaizeh H, Kassis E, Saad B (2008). Maintaining A Physiological Blood Glucose Level with 'Glucolevel', A Combination of Four Anti-Diabetes Plants Used in the Traditional Arab Herbal Medicine. Evidence Based Complement. Alternat. Med., 5(4): 421–428.
- Sajem AL, Gosai K (2006). Traditional use of medicinal plants by the Jaintia tribes in North Cachar Hills district of Assam, northeast India. J. Ethnobiol.Ethnomed., 2: 33.
- Saldanha Gazzaneo RS, Paiva de Lucena RF, Paulino de Albuquerque U (2005). Knowledge and use of medicinal plants by local specialists in an region of Atlantic Forest in the state of Pernambuco (Northeastern Brazil). J. Ethnobiol. Ethnomed., 1:9.
- Sharon D, Bussmann RW (2006). Plantas Medicinales en la Obra del Obispo Don Baltasar Jaime Martínez Compañon (Siglo XVIII). In Millones L, Kato T (Eds), Desde el exterior, El Perú y sus estudios. Tercer Congreso Internacional de Peruanistas, Nagoya, UNMSM, FEFCS, Lima, pp. 147-165.
- Sharon D (1978). Wizard of the Four Winds, A Shaman's Story. Free Press, New York.
- Sharon D (1980). The Shaman of the Four Winds. Blackwell, Mexico, D.F.
- Sharon D (1994). Tuno and colleagues comparative notes. In; Millions, L., Lemlij, M. (Eds.), In the Name of the Lord, shamans, demons and healers in Northern Peru. Australis SA, Lima, Pp.128-147.
- Sharon D (2000). Shamanismo y el Cacto Sagrado Shamanism and the Sacred Cactus. San Diego Museum Papers 37.
- Sparre G, Harling B (1978-2009). Flora of Ecuador (various authors). Council for Nordic Publications in Botany.
- Ulloa Ulloa C, Jørgensen PM (1993). Arboles y arbustos de los Andes del Ecuador. AAU Reports, 30: 1-263.
- United Nations Conference on Trade and Development (2000). Systems and National Experiences for Protecting Traditional Knowledge, Innovations and Practices. Background Note by the UNCTAD Secretariat. Geneva, United Nations Conference on Trade and Development, (document reference TD/B/COM.1/EM.13/2).
- Vandebroek I, Thomas E, Sanca S, Van Damme P, Van Puyvelde L, De Kimpe N (2008). Comparison of health conditions treated with traditional and biomedical health care in a Quechua community in rural Bolivia. J. Ethnobiol. Ethnomed., 4:1.
- Vliathan MS (1998). Healing plants. Current science 75: 1122–1126.
- Wang MW, Hao X, Chen K (2007). Biological screening of natural products and drug innovation in China. Philosophical Transactions of the Royal Society London, Biol.Sci., 362 (1482): 1093–1105.
- Wild S, Roglic G, Green A, King H (2003) Global burden of diabetes mellitus in the year 2000, Global Burden of Disease, Geneva.
- World Health Organization (1998). Report, Technical Briefing on Traditional Medicine. Forty- ninth Regional Committee Meeting, Manila, Philippines, 18 September 1998. Manila, WHO Regional Office for the Western Pacific.
- World Health Organization (1999a). Consultation Meeting on Traditional Medicine and Modern Medicine, Harmonizing the Two Approaches. Geneva, World Health Organization, (document reference (WP) TM/ICP/TM/001/RB/98–RS/99/GE/32(CHN)).
- World Health Organization (1999b). Traditional, Complementary and Alternative Medicines and Therapies. Washington DC, WHO Regional Office for the Americas/Pan Am. Health Organization (Working group OPS/OMS).
- World Health Organization (2002). WHO Traditional Medicine Strategy 2002–2005. World Health Organization, Geneva.
- World Health Organization (2009a).World health fact sheet. http://www.int/mediacentre/factsheets/fs312/en/index.html.
- World Health Organization (2009b). World health fact sheet. http://www.int/mediacentre/factsheets/fs297/en/index.html.

Appendix 1. Species encountered and used in Northern Peru diabetes and cancer.

Family/ Genus/ Species	Indigenous name	Plant part used	Admin.	Preparation	Use	Coll. #
Adiantaceae Pellaea ternifolia C. Chr.	Cuti Cuti, Cute Cute, Cute Cute Amarillo	Whole plant, fresh	Oral	5 g per 1 L of water, drink 3 times per day for 1 week.	Diabetes	EHCHL46, RBU/PL319, TruBH21, RBU/PL258, TRUBH21
Amaranthaceae Iresine herbstii Lindley	Colores, Timoras, Zangurache	Leaves, fresh	1. Topical 2. Oral	 Fresh Leaves only, may use with Yonque, 7 Espiritus, and bully vinegar and contrahierba. As poultice, 3 times a week. Boil 5 g per 1 L water with lancetilla, contrahierba, cachorillo, or chop, eat fresh. oral once a day for a week or drink 1 L daily, 1 month, always before breakfast. 	1., 2. Cancer of the blood	ISA42, EHCHL114, ISA121
Amaryllidaceae Eustephia coccinea Cav.	Tumapara, Pomanpara, Puma Para, Para Para	Bark, fresh or dried	Oral	Boil 3-5 min, 5-10 g per 1 L of water mixed with flor blanca purenrosa, malva olorosa, drink 3 times per day for 8 days.	Cancerous wounds	RBU/PL313, GER71, EHCHL68
Annacardiaceae Schinus molle L.	Molle, Moy	Bark and Latex, fresh	Oral	Add 20 g of Bark Resin (approximately 5 cm) in 1 L of water. Boil the combination for 3 min. Take 1 cup, 4 times a day for 2 months or as needed.	Cancer, tuberculosi s	EHCHL123, JULS196, GER13
Annonaceae Annona muricata L.	Huanabana, Graviola	Leaves, fresh	Oral	Boil 1/2 L of water with 10 leaves of huanabana and 10 g of amor seco, peel of pinapple, achote for 3-4 min. Drink cold, 3-4 cups a day for 1 month.	Cancer	GER2, EHCHL81
Apocynaceae						
<i>Thevetia peruviana</i> (Pers.) Schum.	Mailchin, Maichil, Camalonga, Cabalonga	Seeds, dried	Oral	Put together 1 seeds of cabalonga in 1 bottle of wine and let it sit for 8 days, one small wine glass once a day for 20 days or as needed.	Cancer	EHCHL162, TRUVan/Erica19, JULS187, EHCHL174, GER225
<i>Vallesia glabra</i> (Cav.) Link.	Cuncuno, Cun Cun	Leaves, fresh	Oral	Blend 15 leaves until you have an extract. Patient should drink cold solution. Drink only at 6 am. Do not eat anything sweet while on treatment. 1 small glass every morning for 30 days.	Diabetes	GER26

Aquifoliaceae	0					
llex guayusa Loes	Guayusa, Agracejo, Citrodora	Leaves, dried	Oral	Tea, 5-10 g per 1 L water, 1 cup three times per day as needed, drink warm.	Diabetes	EHCHL130, JULS160
Asphodelaceae						
<i>Aloe vera</i> (L.) Burm f.	Sabila, Zabila, Aloe, Hojas de Sabila, Aloe Vera	Leaves, fresh	1. Topcial 2. Oral	 Take a wide leaf. Take the spines out and cut the leaf longitudinally open. Get rid of the iodine secretion. Apply over inflamated area (hot) as poultice. 2 times a day for a week. For vaginal inflammation insert leaf, 2-3 deposits a day or as needed. One deposit at a time, leave it inside for 5 min take out that one and insert the next. In case of Hair loss apply to hair and skin. Juice can also be applied to eyes: Apply one drop on each eye. 1 drop every 2 days for 6 days. 1 kg of herb, 1/2 kg of Honey, and three tablespoon of Pisco. Open the leaf longitudinally and extract the iodine secretion and the internal gel from the inside of the leaf. Consume the iodine secretion and the gel. 1-2 cups per day for a week to a month. Leaf can also be macerated in a bottle of alcohol. 	1. Vaginal cancer 2. Diabetes, cancer	JULS274, GER22, EHCHL165, VFCHL10
Asteraceae						RBU/PL371,
Achillea millefolium L.	Milenrama, Chonchon	Flowers and leaves, fresh	Oral	Boil 3-5 g per 1 L of water, drink 3 times per day for one week.	1. Diabetes	RBU/PL361, EHCHL56
Arctium lappa L.	Lampazo	Seeds, dried	Oral	Boil for 5 min 1/2 L of water with 10 g of cadillo, amor seco, triñozo. Drink lukewarm. 1-2 cups 3 times a day for 20 days as needed.	Tumors	GER227
<i>Baccharis genistelloides</i> (Lam.) Pers.	Simba Simba, Carceja, Karqueja, Cadillo	Whole plant, fresh	Oral	10 g per 1 L water, boil for 2 min only. Mixed with canchalagua, verbena, amor seco, cola de caballo, hierba del toro, campote, mal rubio. Take at breakfast and dinner, 1 L per day, for one week to one month.	Diabetes	EHCHL101, TRUBH10, RBU/PL255, JULS34, VFCHL36, EHCHL92
<i>Baccharis glutinosa</i> Persoon	Chilco Macho	Leaves, fresh	Oral	Boil 1 L of water and 100 g of plant material. Drink mixture 3 times a day, for 1 month.	Diabetes	JULS135, GER29, GER198
Bidens pilosa L.	Amor Seco, Cadillo, Morseco, Tres Esquinas, Karqueja	Whole plant, fresh or dried	1. Oral 2. Topical	 1. 10 g per 1 L of water, combined with Chacur, unquia, flor de arena, espiga de maiz, cola de caballo, guanabana, pimpinela and las flores de azares. Drink 1 cup four times per day for one month. 2. Same mixture can be used as bath. 	1., 2. Diabetes	JULS74, VFCHL25, EHCHL18, ISA127, GER1
Cynara cardunculus L.	Alcachofa	Stems and leaves, fresh or dried	Oral	Boil 10 g per 1 L water, 5 min, 1 L per day or 3-4 four glasses per day.	Diabetes	VFCHL31, RBU/PL261, JULS9
Gnaphalium americanum Mill.	Lechuguilla	Whole plant, fresh or dried	Oral	Boil 1/2 L of water with 10 g of Lechugilla. Patient should drink lukewarm solution. 1 glass 2 to 3 times a day for 1 month.	Diabetes	JULS179
Sc <i>hkuhria pinnata</i> (Lam.) Kuntze	Canchalagua, Canchalagua (Chica)	Whole plant, fresh	Oral	Boil 20 g per 1 L for 3-10 min. Mix with ortiga, lancetilla, culantrillo, panisara, purenrosa, boldo, berro, of flor blanca and canchalagua. Take 3 times per day (11), 1 month. Blood purification: Tizana must sit out over night before drinking.	Diabetes	RBU/PL266, JULS42, VFCHL27, GER228

Smallanthus sonchifolius (Poepp. & Endl) H. Rob.	Hojas de Yacon, Llacon	Leaves, dried	Oral	5 g per 1 L, drink Three times per day, total of 1 L a day.	Diabetes	EHCHL143
Cactaceae <i>Opuntia ficus-indica</i> (L.) Miller	Tuna	Fruits, fresh	Oral	Fruits Peeled and extracted. Drink the extract. Take 1 glass per day, as needed.	Diabetes	JULS263, GER3
Campanulaceae						
Centropogon cf. cornutus L.	Raínga	Leaves and Stems, dried	Oral	Boil 1 cup of water with 100 g of the plant. Drink cold. Once a day. It has to be followed by other treatments with other herbs.	Dissolve/re move tumors	GER78
Centropogon cf. rufus. Wimm.	Trinoso	Leaves and Stems, fresh or dried	Oral	10 g of each of the following: Cadillo, amor seco, lampazo into 1/2 L of water and boil for 5 min. Drink lukewarm, 1/2 cup 3 times a day for 20 days or as needed.	Tumors	GER210
Dioscoreaceae						
Dioscorea trifida L.f.	Papa Madre, Papa Pacta	Tuber, fresh	1. Oral 2. Topical	 Boil 1 L of water per 1/4 of a big tuber, for 5 min with flor blanca, purenrosa, pacharosa, 10 g of watercrest. drink lukewarm 3 to 4 times a day for 1 week or as needed. Especially for children 3 months - 5 years. Boil 20 g per 1 L of water for 20 min. Combine with matico, malva, and tara. 1 L per day, 15 days. 	1. Cancer of the Uterus 2. Cancer of the Uterus	JULS214, EHCHL4 JULS212, GER142 JULS213
Dipsacaceae						
Dipsacus jallonum L.	Cardo Santo	Whole plant, fresh	Oral	3-5 g per 1 L water, mix with herbs that are used for the same things. Drink 3 times per day.	Diabetes	EHCHL90
Ericaceae						
Bejaria aestuans L.	Pullunrosa, Cadillo, Payama, Purenrosa, Rosada, Hierba del buen querer, Hierba de la Postema	Flowers, leaves and stems, fresh or dried	Oral	5 g per 1 L, boil 5 min, used with flor blanca, papa madre, flor de arena, gauyusa, pasuchaca, malva, amor seco, berbena, llanten, cola de caballo, chumbiaura, palo de China, huaminga, quinuajiro. Drink 3 cups daily or 1 L per day for 1-3 months.	Diabetes	VFCHL22, JULS50 EHCHL39, ISA114, ISA43, JULS234, GER121
Fabaceae						
Cicer arietinum L.	Garbanzo	Seeds, dried	Oral	Boil 1 kg of garbanzo in 1 L of water for 5 min. Drink lukewarm, 1 cup a day for 15 days.	Cancer	GER46
<i>Mimosa nothacacia</i> Barneby	Uña de Gato de la Costa	Bark, dried	Oral	10 g of the Bark in 1 L of water, boill for 3-4 min. Drink cool, a cup 3 to 4 times a day as needed.	Cancer	JULS265, GER199
Gentianaceae						

Gentianaceae

<i>Gentianella bicolor</i> (Wedd.) J. Pringle	Corpus Way, Corposhuar, Hornamo Leon	Whole plant, fresh or dried	Oral	Boiled 2-3 min, 1 L daily as needed. Tea is very bitter.	Diabetes	EHCHL14, VFCHL5, RBU/PL304, JULS167
Gentianella crassicaulis J.S. Pringle	Violeta Genciana	Whole plant, fresh or dried	Oral	Boil 30 g per 1 L water, 3-5 min. Combine with pasuchaca, amargon, corpus way. 3-4 glasses per day for 15-30 days.	Diabetes	VFCHL7
Gentianella graminea (H.B.K.) Fabris	Sumaran, Chinchimali, Corpushuay	Whole plant, fresh or dried	Oral	20 g per 1 L water. 1I daily, 1 week, best with food, because it has a bitter taste. Drink cool while the patient is fasting. Exceeding dosage can lead to blindness.	Diabetes	EHCHL22, RBU/PL285, VFCHL8, JULS148
Geraniaceae						
<i>Geranium ayavacense</i> Willd ex H.B.K.	Puli Punchi, Pasuchaca, Miscamisca	Whole plant, fresh or dried	Oral	Boil 1 L water 3 min, then add 10 g Pasuchaca and 1/2 leaf of Nogal. Combine with culein and citrodora. 4 cups per day for life.	Diabetes	JULS48, EHCHL63, VFCHL6
Geranium sesiliflorum Cavanilles	Puli Punchi, Pasuchaca, Miscamisca	Whole plant, fresh or dried	Oral	Boil 1 L water 3 min, then add 10 g pasuchaca and 1/2 leaf of Nogal. Combine with culein and citrodora. 4 cups per day for life.	Diabetes	JULS48, EHCHL63 VFCHL6
Juglandaceae						
Juglans neotropica Diels	Nogal	Leaves, fresh	Oral	1 tablespoon with the pasuchaca, 1 L daily.	Diabetes	RBU/PL273, ISA67, EHCHL4, ISA123
Menispermaceae						,
<i>Abuta grandiflora</i> (Mart.) Sand.	Abuta (male and female)	Root and Stems, fresh or dried	Oral	Boil 20-100 g with 1 L water for 4-5 min. Drink warm. Take 1 cup, three times a day. Take 3 days before and 3 days after menstrual period.	Diabetes	JULS88, RBU/PL312
Moraceae						
Ficus carica L.	Higo	Leaves and Stems, fresh or dried	Oral	Boil in 1 L of water 4 leaf for 3 min. Drink lukewarm, One cup 3-4 times a day as needed.	Diabetes	JULS165
Morus alba L.	Morera	Leaves and Stems, fresh or dried	Oral	Boil in 1 L of water 4 leaf for 3 min. Drink lukewarm, 1 cup 3-4 times per day or as needed, for life.	Diabetes	JULS197
Musaceae						
Musa x paradisiaca L.	Platano	Flowers, fresh	Oral	 Boil 1 L water, then add 10 g platano. Cover and boil briefly. Remove, and let mixture sit for 3 min. Take 1 cup, 3 times a day, as needed. Add 5 oz of plant material, 5 oz of port wine, 2 oz of Polen and 2 tablespoonfulls of honey. Drink the syrup. Take 1 tablespoon every 6 h for 1 month. Cut the Platano trunk with a machete. Juice ("blood") will come out and is collected in a container. Place extract on top of the affected area (cover completely). 1 per day until the wound is healed. 	Diabetes	JULS228, GER16

Myrtaceae Eucalyptus citriodora Hooker	Citrodora	Whole plant, fresh or dried	Oral	10 g per 1 L, boil 3 min drink beverage prepared. 3 times per day, for life.	Diabetes	JULS60
<i>Myrcianthes discolor</i> (H.B.K.) Vaughn	Lanche, Mirto	Whole plant, fresh	Oral	Boil 5 g per 1 L of water to create jelly or tea, drink breakfast, lunch, and dinner, 3 cups per day, for 1 month.	Memory, Cerebral	ISA34, EHCHL17, RBU/PL271
<i>Myrcianthes fragrans</i> (Sw) McVaugh	Lanche, Mirto	Whole plant, fresh	Oral	Boil 5 g per 1 L of water to create jelly or tea, drink breakfast, lunch, and dinner, 3 cups per day, for 1 month.	Memory, Cerebral	ISA34, EHCHL17, RBU/PL271
Dleaceae						
Olea europaea L.	Hojas de Olivo, Olivo	Leaves, fresh	Oral	Tea, 3 g per 1 L of water mixed with muña, corpus way, 3 times per day for 8 days	Diabetes	EHCHL86, JULS2
Poaceae						
Cenchrus echinatus L.	Abrojo, Cadillo	Whole plant, fresh	Oral	Boil 100 g abrojo, amor seco, lampazo, trinozo into 1/2 cup of water for 3 min. Drink 1/4 cup 1 time a day for 3 days.	Tumors	JULS89
Cymbopogon citratus (DC.) Stapf.	Cedron, Hierba Luisa, Maria Luisa	Leaves, roots and stems, fresh or dried	Oral	Boil 1 L of water, then add 5 g of Hierba Luisa. Let sit for 2 to 3 min. Add a little tequila. Stems have more alkaloids and more strength. Patient should drink hot solution. May consume with food best at breakfast.	Cancer	EHCHL16, VFCHL30, JULS1 GER25
Polygonaceae						
Muehlenbeckia tamnifolia (H.B.K.) Meisner	Chumbiauri, Chumbiauria	Root, fresh	Oral	4 kg per tub (16 L water), boiled 8 h down to 2 L and ingest orally, taken with Miel de Mexico. Mix with Hierba de Apostema, Hierba China. 1 small cup of tea mixed with 1 cup Miel de Mexico, in the evening, 1 month.	Cancer (early stages)	RBU/PL309, ISA3
Rosaceae						
Rubus robustus C. Presl.	Zarzamora, Moyaca, Zarza, Zarza Parrilla, Mora, Cushai	Flowers and leaves, fresh or dried	Oral	13 flower buds per cup boiled water, mixed with llatama. Drink 1 L per day, 1 month. Can also be inhaled.	Diabetes	EHCHL132(a), ISA41, ISA48, JULS47, EHCHL132(b)
Rubiaceae						
Cinchona officinalis L.	Cascarilla, Quinuagiro	Root, fresh	Oral	Boil with 3 tin pans of water, wait until it evaporates, leaving 1 tin. Can be combined with chumbiauria, zarzaparrilla, hierba de la postema, poleo de la China. 1 tablespoon per day.	Cancer	RBU/PL314, JULS127, ISA19, GER167
Linearia tamantana	Uña de Gato,	Loovoo ond		Grind material. Better used dried. Boil 10 g per 1 L water, 10 min combined		VFCHL11,
<i>Uncaria tomentosa</i> (Willdenow ex Roemer & Schultes) DC.	Uncaria Tormentosa, Una de Gato de la Selva	Leaves and stems, fresh or dried	Oral, Topical	with chanca piedra, linaza, boldo, flor de overo, bolsa de pastor. Drink 1 L daily, three times per day for 15 days at least or as needed. Drink lukewarm. Solution can also be used in a poultice. Wash wound and apply soaked leaves.	AIDS, Cancer	RBU/PL263, EHCHL103, JULS275, GER23

Smilacaceae

Smilax kunthii Killip & Morton	Palo de la China (Blanco)	Bark, root and stems, fresh	Oral	Boil in 6 cans of water and wait until it evaporates, leaving 2 cans. Can combine with quinuagiro, with bee's honey. Mix with hierba de la postema. Take 1 tablespoon per day, in the evening.	Cancer (all types)	ISA20
Solanaceae <i>Cestrum auriculatum</i> L'Herit	Hierba Santa, Agrasejo	Leaves, fresh or dried	Oral	5 g per 1 L with corpus way, carqueja, and flor de overo. Drink 1 L per day.	Diabetes	JULS166, RBU/PL281, EHCHL172, ISA122, GER174, EHCHL102
Indet.	Huarate	Stems, dried	Oral	Boil 1 L of water, then add 10 g total of manzanilla, toronjil, pimpinela, hinojo, and the huarate stems. Let mixture sit for 2 min. Patient should drink lukewarm solution. 1 cup 3 to 4 times a day for one month. Also used by bad shamans for daño and burn anything that can trail it back to them.	Diabetes	JULS173